+7.6%

INVENTORY BEDS 35,097

UNDER CONSTRUCTION BEDS

PRE-LEASING 56.2%

7.3% +3.3%

MARKET RENT/BED \$797 +0.6% Prior Period \$793 MARKET SALE PRICE/UNIT \$222K -2.9% Prior Period \$229K



Key Metrics


| Availability | | Inventory | |
|----------------------------|-----------|--------------------------------|---------|
| Vacant Beds | 2,486 🖡 | Existing Buildings | 88 🖡 |
| Asking Rent/SF | \$1.99 🖡 | Average Beds Per Bldg | 399 🛉 |
| Concession Rate | 0.3% 🕇 | 12 Mo Demolished Beds | O 🌢 |
| Studio/1BR Asking Rent | \$1,341 🖡 | Avg Dist to Nearest Campus | 0.2 mi |
| 2 Bedroom Asking Rent/Bed | \$870 🛉 | 12 Mo Construction Starts Beds | 0 |
| 3 Bedroom Asking Rent/Bed | \$702 🛉 | 12 Mo Delivered Beds | 2,490 🖡 |
| 4+ Bedroom Asking Rent/Bed | \$750 🛉 | 12 Mo Avg Delivered Beds | 28 🖡 |

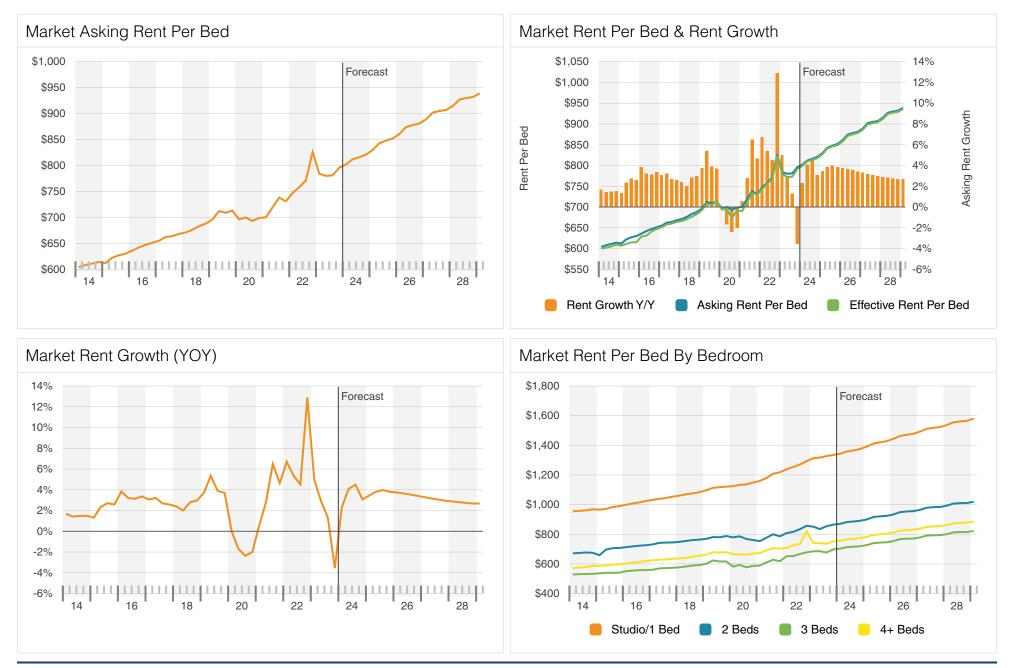
| Sales Past Year | | Demand | |
|----------------------|------------------|---------------------------------|--------|
| Transaction Per Unit | \$166,476 ↓ | 12 Mo Absorp % of Inventory | 3.2% 🖡 |
| Transaction Per Bed | \$50,616 ↓ | Median Household Income | 55.9K |
| Sales Volume | \$80.1M ↓ | Population Growth 5 Yrs 20-29 | -30.5% |
| Properties Sold | 2 🖠 | Population Growth 5 Yrs 30-39 | 8.6% |
| Transaction Cap Rate | 8.5% | Population Growth 5 Yrs 40-54 | 33.2% |
| Asking Rent/Bed | - | Population Growth 5 Yrs 55+ | 9.5% |
| Asking Rent/SF | - | Population Growth 5 Yrs | 3.7% |





Key Performance Indicators



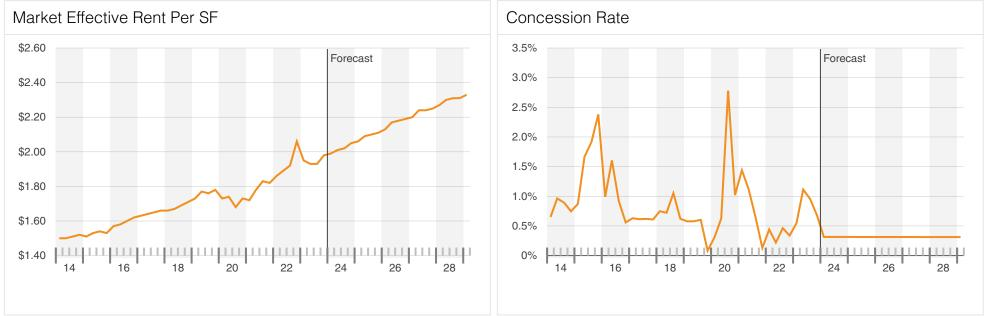


© 2024 CoStar Realty Information Inc.

5331150 3/13/2024



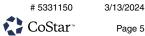






Page 4





Page 5

0

14

15

17

16

18

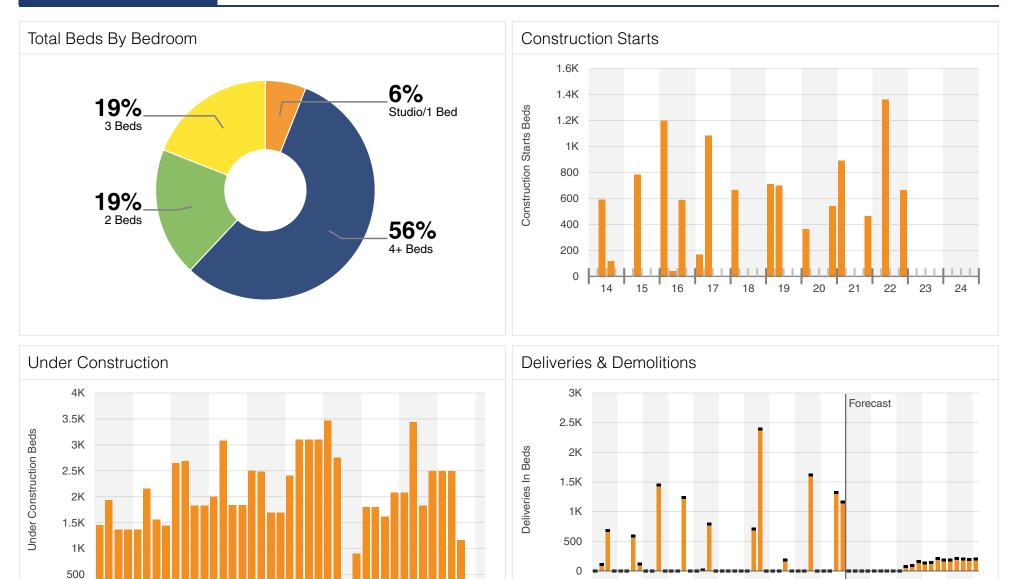
19

21

20

22

23



© 2024 CoStar Realty Information Inc.

(500) 14 16 18 20 22

Demolished

Deliveries

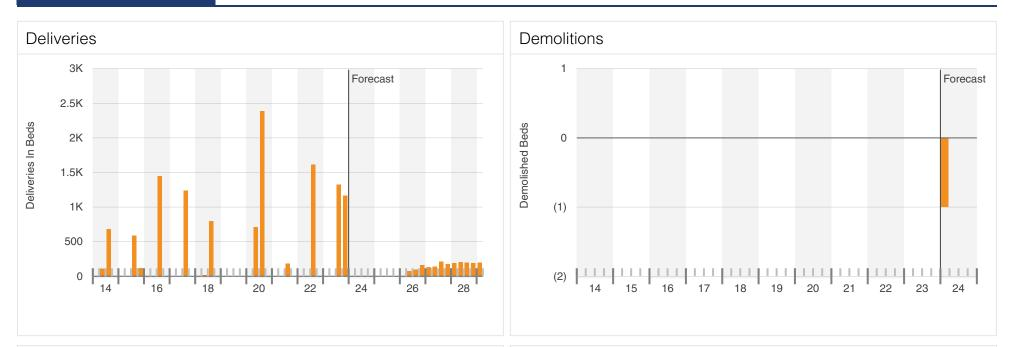
Page 6

26 28

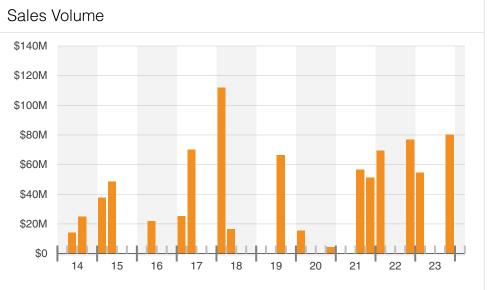


24

Net Deliveries















Report Criteria

- 88 Properties / 9 Spaces
- Property Type: Student
- County: Alachua County, FL
- Construction Status: Existing
- # of Beds: 10+
- Style: Townhome +4
- Secondary Type: Apartments (Student)

